

# VanEck FTSE Global Infrastructure (AUD Hedged) ETF

IFRA gives investors exposure to a diversified portfolio of infrastructure securities listed on exchanges in developed markets around the world. Our global infrastructure ETF aims to provide investment returns, before fees and other costs, that track the performance of the Index.

## **IFRA**

## **Benefits**

#### Global infrastructure exposure

Access to a diversified portfolio that provides targeted exposure to listed global infrastructure companies.

#### Infrastructure provides investors with stable income

Global infrastructure assets have provided investors with inflation-linked and regulated income.

### Diversified across companies and sub-sectors

Company and sector capping provides comprehensive exposure with diversification across companies and sub-sectors.

#### Australian dollar currency hedged

#### **Performance**

	1 Month (%)	3 Months (%)	6 Months (%)	1 Year (%)	3 Year (% p.a.)	5 Year (% p.a.)	Since Inception (% p.a.)
Price return	1.33	2.07	4.02	5.82	1.56	4.24	3.29
Income return	0.00	0.91	1.73	3.55	3.45	3.44	3.43
Total return	1.33	2.98	5.75	9.37	5.01	7.68	6.72
IFRA index	1.31	2.93	5.64	9.19	4.89	7.72	6.87

The table above shows past performance of the ETF from 29 April 2016. Index performance shown prior to 2 March 2015 is simulated based on the current Index methodology. Results are calculated to the last business day of the month and assume immediate reinvestment of dividends. ETF results are net of management fees and costs incurred in the fund, but before brokerage fees or bids spreads incurred when investors buy/sell on the ASX. Returns for periods longer than one year are annualised. Past performance is not a reliable indicator of current or future performance which may be lower or higher.

## **Key risks**

An investment in our global infrastructure ETF carries risks associated with: ASX trading time differences, financial markets generally, individual company management, industry sectors, foreign currency, currency hedging, country or sector concentration, political, regulatory and tax risks, fund operations, liquidity and tracking an index. See the VanEck FTSE Global Infrastructure (AUD Hedged) ETF PDS and TMD for more details.

#### **Fund information**

**ASX** code

**IFRA** 

**Bloomberg code** 

FDCICAHN

IRESS code

IFRA.AXW

Index

FTSE Developed Core
Infrastructure 50/50 Hedged into

Australian Dollars Index

Inception date

29 April 2016 Net Assets

\$1.5B

Management fee\*

0.20% p.a.

**Dividend frequency** 

4 each year

#### **Fundamentals**

**Number of holdings** 

135

Price/Earnings ratio

20.21 **Fwd P** 

Fwd Price/Earnings ratio
18.84

8.84

Price/Book ratio

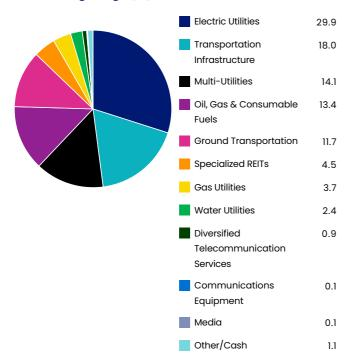
2.18

Dividend yield

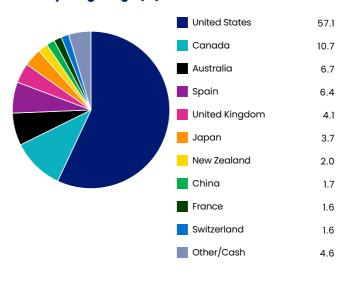
3.32%

<sup>\*</sup>Other fees and costs apply. Please see the PDS for more details.

## Sector weightings (%)



## Country weightings (%)



## Top ten fund holdings (weightings %)

TRANSURBAN GROUP	5.4
AENA SME SA	5.4
NEXTERA ENERGY INC	4.5
SOUTHERN CO/THE	3.4
UNION PACIFIC CORP	3.4

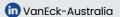
DUKE ENERGY CORP	3.2
ENBRIDGE INC	2.9
AMERICAN TOWER CORP	2.7
NATIONAL GRID PLC	2.3
AMERICAN ELECTRIC POWER CO INC	2.0

## About VanEck

For more than 60 years VanEck has delivered strategies for investors that provide unequalled access to markets, sectors and investment ideas. VanEck is one of the world's largest issuers of ETFs, managing in excess of US\$100 billion globally for individual and institutional investors. In Australia, VanEck is a pioneer of smart beta strategies and has more than 40 funds on ASX.

## **Contact us**

+61 2 8038 3300 info@vaneck.com.au vaneck.com.au



🔯 VanEck\_Au

VanEckAus

VanEckAustralia

Source: VanEck, FactSet.
Securities listed are not recommendations to buy or sell.
All figures are in Australian dollars unless stated otherwise.
Dividend Yield is the weighted average of each portfolio security's distributed income during the prior twelve months.

Dividend Yield is the weighted average of each portfolio security's distributed income during the prior twelve months.

VanEck Investments Limited (ACN 146 596 II6 AFSL 416755) (VanEck) is the issuer and responsible entity of all VanEck exchange traded funds (Funds) trading on the ASX. This information is general in nature and not personal advice, it does not take into account any person's financial objectives, situation or needs. The product disclosure statement (PDS) and the target market determination (TMD) for all Funds are available at vaneck.com.au. You should consider whether or not an investment in any Fund is appropriate for you. Investments in a Fund involve risks associated with financial markets. These risks vary depending on a Fund's investment objective. Refer to the applicable PDS and TMD for more details on risks. Investment returns and capital are not guaranteed.

IFRA is not in any way sponsored, endorsed, sold or promoted by FTSE International Limited or the London Stock Exchange Group companies (LSEG') (together the "Licensor Parties") and none of the Licensor Parties makes any claim, prediction, warranty or representation whatsoever, expressly impliedly, either as to (i) the results to be obtained from the use of the FTSE Developed Core Infrastructure 50/50 Hedged into Australian Dollars Index (with net dividends reinvested) (Index') upon which the Fund is based, (ii) the figure at which the Index is said to stand at any particular time on any particular day or otherwise, or (iii) the suitability of the Index for the purpose to which it is being put in connection with the Fund. None of the Licensor Parties have provided or will provide any financial or investment advice or recommendation in landex or (b) under any obligation to advise any person of any error therein. All rights in the Index vest in FTSE. "FTSEs" is a trademark of LSEG and is used by FTSE and VanEck under licence.